INSPIRATION at your door®





SIMPSONDOOR.COM

welcome

There's a reason why a welcome mat is placed at the foot of a door. A door is the warm greeting as you enter the home. Conversely it is the welcoming promise of the world beyond as you leave those walls behind. The closing of a door can bring comfort and security. The opening leads to possibilities and wonder. As the first and last impression, a door is not only representative of your creativity and style, but it's something that helps transport you to and from life's events. Choose the right door and welcome beauty, elegance, character, and of course, unparalleled quality to your life.














HOW TO ORDER	6
SIMPSONDOOR.COM	8
Doormagination	9
OPTIONS ARE OUR SPECIALTY	10
CONCEPT [®] CUSTOM GALLERY	12
EXTERIOR DOORS	16
Nantucket® Collection	18
Mastermark® Collection	24
Artist Collection®	28
Craftsman Collection	30
Bungalow Series®	34
Builder's Advantage® Series	36
Selects Series	38
Contemporary Exterior Doors	40
Traditional Exterior Doors	50
Exterior French & Sash Doors	54
INTERIOR DOORS	68
Interior Panel, Barn & Bifold Doors	70
Interior French Doors	78
Redi-Prime® Doors	86
MDF Interior Doors	90
Infinity	91
Bravo	92
Ovation	94
Encore®	96
CARE & FINISHING GUIDE	98
Warranties	99
Door Index	100



HOW TO ORDER Six Steps to Your

Perfect Simpson Door

Life is about choices. Sometimes you have an exact idea of the type of door you're looking for, while other times you know what door is right "when you see it." Simpson has many options to make finding the right door simple and carefree.

Since you can get a Simpson door in any wood, any glass or any style, the possibilities are endless. That's why we've broken down the process into six easy steps. In doing so, we can help keep your decision making focused and your possibilities infinite. Just imagine what you can create.

simpsondoor.com/howtoorder













1 CHOOSE A DESIGN

Here's where it all begins. Complement your home with popular styles like Arts & Crafts, Colonial or Contemporary; or browse our extensive collections like Nantucket[®], Mastermark[®] or Artist.

2 CHOOSE YOUR SIZ

Our doors come in all shapes and sizes. No matter what you have in mind, Simpson can make your wood door come to life. Select your size up to 12 feet tall, 6 feet wide and 2-1/4" thick.



Simpson offers a broad range of wood species, each with its own distinctive character. Choose from traditional to exotic, each meeting our strict grading standards.

4 CHOOSE YOUR GLASS

Whether you are concerned about privacy or just want to add a contemporary touch to your door design, we can deliver the perfect piece of glass that reflects your vision.

5 CHOOSE AN UPGRADE

Sometimes an exterior door needs additional protection from the demanding elements of Mother Nature. Our Performance Series® is a selection of heavy-duty upgrades. Or choose the Nantucket Collection, an all wood door engineered for the toughest exposures.

6 CHOOSE A DEALER

Simpson Authorized Dealers will provide you with the additional information you need for your dream door. To find one near you, simply visit our website and enter your zip/ postal code.

UNLOCK MORE AT SIMPSONDOOR.COM

This catalog provides a broad view of the various doors, options and design ideas available from Simpson Door Company. To explore the full collection and interact even further, visit our extensive website. There you can open the door to a wide web of useful tools and information.



DCRmagination

Are you a homeowner who wants to see what a Simpson door will look like in your home before you buy it? Or an architect or designer in need of a canvas for your next work? Our Doormagination tools can help you conceive a custom work of art.

PICTURE ANY DOOR IN YOUR HOME

Having a hard time deciding which Simpson door is right for your home? Take our doors for a test drive, on your home or one like it. simpsondoor.com/testdrive



CHOOSE ANY WOOD SPECIES

One of wood's greatest appeals is the fact that no two pieces look exactly the same. You do not have to settle with the "cookie cutter" feel offered by other building materials. Grain patterns and color vary, adding texture, warmth and personality. simpsondoor.com/wood



SEE ANY DOOR WITH ANY GLASS

Need help visualizing which type of glass gives you both the look and privacy level you desire? Try our glass taste test and see what any door and glass combination will look like in your home. simpsondoor.com/tastetest









ANY WOOD

Select the wood species that fits you. Choose from an array of species, from traditional to exotic, each meeting our strict grading standards.





PRIVACY RATING


You can let the world in, or you can choose to be private. Our privacy rating will help you select glass that works for you.





ANY SIZE

Our doors come in all shapes and sizes. Select your size up to 12 feet tall, 6 feet wide and 2-1/4" thick.





GLASS OPTIONS

Let your glass reflect your life. We offer a variety of textured and obscure glass options to fit your personality.





WATERBARRIER® TECHNOLOGY

Our patent-pending technology combines a Medium Density Overlay with water-resistant glazing beads and bars to create an exterior that stops water in its tracks.


ULTRABLOCK[®] TECHNOLOGY

This patented process adds a water-resistant composite block in the bottom of the door stiles where water infiltration can occur in a tough exposure.

CONCEPT[®] CUSTOM IDEA GALLERY

Open up to a new way to buy a door. Think outside the frame, and personalize your door to fit your unique style. Mix and match different glass, wood and designs from throughout this book, or draw up your own ideas from scratch. To help unlock your creativity, check out the following pages to see what other homeowners have done.










© Davis Photography





EXTERIOR DOORS

As the first and last impression, your door stands for your creativity and style. Welcome beauty and quality to your home with Simpson's comprehensive collection of exterior doors.

Simpson[®]

INSPIRATION



NANTUCKET® COLLECTION

Nantucket Island is a place of great beauty that withstands the harsh coastal weather of the North Atlantic. That same resilient charm is expressed in the Nantucket® Collection by Simpson. Featuring a 10-year warranty, these doors combine weather-resistant wood species with a modified mortise-and-tenon construction technique. The result is a door that will retain its rugged beauty, regardless of what nature sends its way.









77860 FP

Shown in Douglas fir with 77260 sidelight with flat panels, optional shaker sticking and sea spray glass. Privacy Rating 5.

BEAUTY AND **DURABILITY** Nicknamed "The Gray Lady" due to it

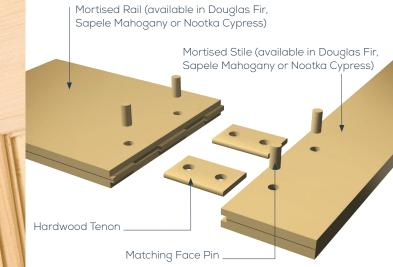
Nicknamed "The Gray Lady" due to its regular foggy conditions, Nantucket is known for being historic, hardy and starkly beautiful. Windblown beaches and weather-beaten shingles are a way of life on this blustery island. This same spirit is reflected in our Nantucket[®] Collection...doors built to stand up to the elements while standing out, thanks to their classic design and unsurpassed craftsmanship.

EXTENDED WARRANTY

- 10-year warranty on doors made from Douglas Fir, Sapele Mahogany and Nootka Cypress
- No building overhang required

UNBEATABLE CONSTRUCTION

- Mortise-and-tenon joinery with face-driven pins
- Two-piece laminated stile-and-rail construction
- Divided lite doors made with SDL construction
- Design pressure ratings of DP50



WOOD SPECIES

You can choose from three wood species options. Because the grain patterns and color of natural wood will vary, your door will have a one-of-a-kind texture, warmth and personality.

• Available in Douglas Fir, Sapele Mahogany and Nootka Cypress









77130 RP Shown in Douglas fir



77144 RP Shown in nootka cypress



77132 FP Shown in sapele mahogany with optional shaker sticking



77664 FP Shown in Douglas fir with optional shaker sticking



77684 RP Shown in nootka cypress with 77663 sidelight



77660 FP Shown in sapele mahogany with optional shaker sticking



77944 FP Shown in nootka cypress with 77703 sidelight and optional P-516 glass. Privacy Rating 5.

RP 1-7/16" INNERBOND® DOUBLE HIP-RAISED PANEL FP 3/4" FLAT PANEL







77504 FP Shown in Douglas fir with 77802 sidelight



77501 RP Shown in sapele mahogany with 77801 sidelight



77598 FP Shown in Douglas fir with 77599 sidelight and optional shaker sticking

DOOR OPTIONS INCLUDE (SEE SIMPSONDOOR.COM/OPTIONS):









Shown in sapele mahogany with 77804 sidelight and optional

shaker sticking

77508 FP Shown in nootka cypress



77103 Shown in Douglas fir with optional shaker sticking



77105 Shown in nootka cypress with optional shaker sticking



77082

77701 sidelight

Shown in Douglas fir with

77122 Shown in sapele mahogany with 77701 sidelight



77002 Shown in sapele mahogany



77015

Shown in Douglas fir with 77705 sidelight and optional shaker sticking and glue chip glass. Privacy Rating 6.



EXPLORE OUR ONLINE TOOLS AT SIMPSONDOOR.COM/DOORMAGINATION

TEST DRIVE A DOOR 🛛 📱 GLASS TASTE TEST

WOOD SELECTOR





MASTERMARK[®] COLLECTION

Life is filled with amazing experiences that leave a lasting mark. And, there are certain decisions you can make for your home that will turn it into a one-of-a-kind living space. Choosing a door from our signature Mastermark® Collection will do just that. These masterful, quality doors will distinctly elevate your home. All Mastermark doors come with UltraBlock® Technology, which means a 5-year warranty and assures that your door makes a statement for years to come.





PILLAR POINT®

6903* door, 6190* (left) and 6191* (right) sidelights shown in maple with black caming and optional shaker sticking. Privacy Rating 7.



TERRACE RIDGE® 6422 door, 6423 sidelight with black caming. Privacy Rating 5.



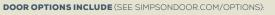
PAMPLONA® 6420* door, 6421* sidelight with black caming. Privacy Rating 8.

7 ANY

WOOD



COASTAL SURF® 6901* (left), 6902* (right) door with black caming. Privacy Rating 9.



CAMING

CHOICES

PRIVAC RATING

ANY

SIZE







*As viewed from exterior of home.



LOMBARD® 4914 door (left), 4915 door (right)





EMPRESS® ALEXANDRA 4302 door, 4322 sidelights with black caming. Privacy Rating 7.




QUEEN ANNE® 4608 door, 4609 sidelights shown in cherry with black caming. Privacy Rating 7.



LAREDO I 6494 door, 6497 sidelight. Privacy Rating 3.



SANTA FE 6470 door, 6471 sidelight shown ir knotty alder. Privacy Rating 3.



FULL BLOOM®

4612* door, 4613* (left) and 4614* (right) sidelights, 4778* transom with black caming. Privacy Rating 6.



CHATEAU MICHELLE

4583 door, 4586 sidelights with black caming. Privacy Rating 4.



STRATFORD ABBEY™ 4073 door shown in

073 door shown in apele mahogany



STRATFORD® 4570 door, 4575 sidelights, 4775 transom with black caming. Privacy Rating 7.



BELLAIRE® 37598 door, 37599 sidelights with beveled glass



CATALINA I 7592 door, 7593 sidelights with beveled glass



FX-

COLONIAL VIII 3010 door

DESIGNER 9 DRESDEN 4155 door, 4052 sidelight with black caming. Privacy Rating 5.




TUDOR II 4041 door with operable speaking port



ARTIST COLLECTION®

Art is the concrete representation of our imagination. It's about bringing dreams to life. This is the inspiration behind our one-of-a-kind doors. The Simpson Artist Collection[®] is an anthology of unique, limited edition door designs by select artists. Simpson partners with the artist to bring "commissioned art to the masses." Our Artist Collection doors are for America's most discriminating homeowners.








4974* IG Shown in Douglas fir with optional rooftop glass. Privacy Rating 8.



4976* IG

4972* Shown in sapele mahogany with 4973 sidelight


4926* IG



4925* IG

DOOR OPTIONS INCLUDE (SEE SIMPSONDOOR.COM/OPTIONS):





JAMES L. CUTLER ARCHITECT

James Cutler, founding partner of Cutler Anderson Architects (1977 to present) has been known for his environmental and emotional sensitivity to place, institution, program, climate and cultural circumstance. This expertise lead him to design this exquisite collection of doors for Simpson.

For more information about Mr. Cutler, please visit cutler-anderson.com



4975 (LEFT), 4925 (RIGHT)

*As viewed from exterior of home.

29

CRAFTSMAN COLLECTION

Fine craftsmanship has been a cornerstone of American architecture for generations. This foundation of quality and attention to detail made this country great. Simpson's commitment to building

the best doors is as strong today as it was when we began over 100 years ago. Our Craftsman Collection allows you to capture the essence of this fine tradition, while making a statement that distinctly reflects your lifestyle. The difference is in the details. All Craftsman doors come standard with UltraBlock® Technology and a 5-year warranty.







6861 with 6175 sidelight



6821 door, 6784 transom, shown in sapele mahogany with silver caming. Privacy Rating 5.



TORRANCE® I

36833 door, 6173 sidelight, 9541 and 9510 dentil shelves with silver caming. Privacy Rating 5.

ANY ANY SIZE

CORTEZ[™] III 36872 door with 6172 sidelights and 6784 transom with silver caming. Privacy Rating 5.



VALENCIA[™] II

36843 door with optional angled mutt, 6171 sidelights, 6787 transom, and 9541 dentil shelf with black caming. Privacy Rating 5.



AVONDALE® I 36852 door, 6174 sidelights, 9540 dentil shelf with black caming. Privacy Rating 5.





TALCOTT[™] III 36942 door, 6177 sidelight with black caming. Privacy Rating 6.

UltraBlock® included.







RAVENNA™ I 6921 door with optional arched rail, 6177 sidelight, 6789 transom with black caming. Privacy Rating 5.



PALOMAR[™] II 36933 door, 6178 sidelight, 9541 and 9510 dentil shelves with black caming and optional shaker sticking. Privacy Rating 6.



CALIFORNIA POPPY® II 6962 door with optional angled mutt, 6181 (left) and 6184 (right) sidelights, 6781 transom with black caming. Privacy Rating 8.



SCOTTSDALE CACTUS® III 6982 door, 6182 (left) and 6185 (right) sidelights, 6782 transom with black caming. Privacy Rating 7.



6801 with optional angled mutt, 6170 sidelight with clear insulated glazing



NORTHWEST GARDEN® II

6992 door with optional arched rail, 6187 (left) and 6186 (right) sidelights, 6785 transom with black caming. Privacy Rating 9.



FOUR SQUARE® II 6961* door, 6179* (left) and 6176* (right) sidelights, 6786* transom with black caming. Privacy Rating 5.



6802 Shown in hickory with clear insulated glazing



36863 6175 sidelights, 7751 transom with clear insulated glazing

DENTIL SHELF OPTIONS

Large tooth | 9541 dentil



Small tooth | 9540 dentil

CALIFORNIA POPPY® II

6962 door, 6181 sidelights shown in knotty alder with optional angled mutt and custom transom

No. March

1417

巴胡城市


33

BUNGALOW SERIES®

If you are looking to add charm and character to your home, choose the classic look of this collection. A fine, handcrafted product never goes out of style. And it almost always retains its value. This certainly holds true for our collection of Bungalow Series[®] doors. Offered with traditional beaded v-groove panels and divided lite construction, these doors are perfect for establishing that feeling of traditional comfort. All Bungalow Series doors come standard with UltraBlock[®] Technology and a 5-year warranty.







7218 TDL Shown in knotty alder with 37219 SDL/7219 TDL sidelight, 9541 and 9510 dentil shelves




37244 SDL 7244 TDL

6

37222 SDL 7222 TDL 37213 SDL/7213 TDL sidelight



37214 SDL 7214 TDL 37215 SDL/7215 TDL sidelight



7324



7306 Shown in quarter sawn red oak



TDL TRUE DIVIDED LITE CONSTRUCTION

SDL SIMULATED DIVIDED LITE CONSTRUCTION

37228 SDL 7228 TDL Shown in sapele mahogany

DOOR OPTIONS INCLUDE (SEE SIMPSONDOOR.COM/OPTIONS):






BUILDER'S ADVANTAGE[®] SERIES

A leaded glass door from our Builder's Advantage® Series makes a statement. The decorative glass and natural characteristics of wood provide a wealth of charm at an affordable price. This series delivers the distinct advantage of never having to compromise style to stay on budget. As with all Simpson doors, you can personalize the door by choosing from any wood species, as well as a wide selection of intricate glass panels. All Builder's Advantage Series doors come standard with UltraBlock® Technology and a 5-year warranty.







SCARBOROUGH® 6316 door, 6347 sidelight with black caming and optional shaker sticking. Privacy Rating 7.



PORTSMOUTH® 6366 door, 6347 sidelights, 6746 transom,



SHELBURNE® 6542 door with brass caming. Privacy Rating 6.



PLYMOUTH® 6326 door with black



GREENWICH®




EXETER[®] 6574 door with silver



TUSCANY® 6514 door shown in poplar with







When you have discerning taste, you put a lot of thought into the things you select in life. You strive to capture a smart design, as well as make smart decisions. Simpson's Selects Series is an array of charismatic doors, delivering great value, highlighted by a range of tasteful decorative glass configurations. Create a door that heeds your style, and your sensibility. Simpson Selects Series doors transform ordinary openings into attention-grabbing entryways. All Selects Series doors come standard with UltraBlock® Technology and a 5-year warranty.






VENETIA® II 4234 door, 4235 sidelights with black caming. Privacy Rating 7.



QUEEN ANNE® IV 4294 door with black caming. Privacy Rating 7.

DOOR OPTIONS INCLUDE (SEE SIMPSONDOOR.COM/OPTIONS):

PORTSMOUTH® IV 4284 door with black caming. Privacy Rating 7.



ST. TROPEZ IV 4242 door with brass caming. Privacy Rating 7.



4230 Shown in western red cedar with bullion glass. Privacy Rating 5.

YOUR GLASS.







EMBARCADERO® II 4272 door with silver caming. Privacy Rating 5.



CONTEMPORARY EXTERIOR DOORS

Like the trees we use in our handcrafted wood products, contemporary design is living, adapting and ever changing. We are proud to offer this collection of Contemporary Doors that draws the best of modern design into the Simpson heritage. Enjoy clean lines, uncluttered looks and distinctive styles, all with the quality and craftsmanship you expect from us. So embrace the bold architectural features of modernism without sacrificing the warmth and durability of wood.









49900 with 49910 sidelights


49926 horizontal grain pattern



49901* IG



49911* IG



6

Ā



49912* IG



ANY DOOR. ANY GLASS. Shown with optional Sable Glass • ñ

49903* IG



with optional sable



49904* IG

ULTRA BLOCK®



49914* IG

IG INSULATED GLAZING

DOOR PROFILES

SHAKER FLUSH (OPTIONAL)



DOOR OPTIONS INCLUDE (SEE SIMPSONDOOR.COM/OPTIONS):







*As viewed from exterior of home.



49905 IG



49906 IG Shown in walnut



49907 IG with optional sea spray glass. Privacy Rating 5

WATERBARRIER®**TECHNOLOGY** simpsondoor.com/waterbarrier



49919 IG



49973* Shown in maple





49918* IG









49900 with optional silver metal inlay



49970 with optional quatro glass. Privacy Rating 6



49926 Shown in cherry with optional silver metal inlay



49971



49920

Combines Douglas fir (horizontal grain) and sapele mahogany with optional silver metal inlay



49972





walnut and maple

Combines Douglas fir (horizontal grain) and sapele mahogany



49925 Combines Douglas fir and sapele mahogany

ANY WOOD



49921 Combines maple and walnut

PRIVACY RATING



49923 and walnut




49952 Shown in walnut

ULTRA BLOCK®

DOOR OPTIONS INCLUDE (SEE SIMPSONDOOR.COM/OPTIONS):

ANY SIZE

ANY GLASS





Shown in Douglas fir and sapele mahogany with UltraBlock[®] technology





49950 Top and bottom feature vertical grain and sides feature horizontal grain.



49955 Combines sapele mahogany and Douglas fir



49953

•

Combines maple and walnut



horizontal grain and sides

feature vertical grain.









49943*

0

49942*

49945*







49947*

49946*

49949*



49948*












CLEAR EDGE[™] TECHNOLOGY DOOR PROFILE





*As viewed from exterior of home.





49980

49981 Shown in cherry



49982*

49983*

٢

F



7403 IG with 7813 sidelight



7404 IG Shown in cherry with 7814 sidelight and optional shaker sticking



7405 IG with 7815 sidelight and optional rain glass. Privacy Rating 7.



7406 IG with 7816 sidelight and optional shaker sticking



7407 IG Shown in white birch with 7817 sidelight and optional shaker sticking



7408 IG with 7818 sidelight and optional shaker sticking



7409 IG with 7819 sidelight and optional shaker sticking and P-516 glass. Privacy Rating 9.



7410 IG Shown in walnut with 7810 sidelight and optional shaker sticking



7411 IG with 7811 sidelight



7427 IG with optional heavy water glass. Privacy Rating 4.



7421 IG with optional shaker sticking



EXPLORE OUR ONLINE TOOLS AT SIMPSONDOOR.COM/DOORMAGINATION

TEST DRIVE A DOOR 🛛 🖆 GLASS TASTE TEST 🔶 WOOD SELECTOR





4945* IG with optional shaker sticking

4946* IG with optional shaker sticking



4947* IG with optional shaker sticking **4948*** IG with optional shaker sticking

TRADITIONAL EXTERIOR DOORS

There's a certain comfort in tradition. The passing down of skills and beliefs from generation to generation means you know exactly what to expect. Our traditional doors are made to be part of life's journey, no matter where it takes you. For over 100 years, Simpson has been engineering wood doors using the latest technologies. It's what we know. It's who we are. It's why you can expect the very best from every Simpson Traditional exterior door.





BARN DOORS







49865* (LEFT), 49866 * (RIGHT),



49858




49842 Shown in oak

49841 Shown in cherry 49852 Shown in knotty alder

RAISED PANEL DOORS







FLAT PANEL DOORS



SHAKER SERIES FLAT PANEL DOORS




EXTERIOR FRENCH & SASH DOORS

The right doors can really make the view. French and Sash doors have been favorites of homeowners because they naturally connect living spaces with outdoor settings by allowing light to pass through.

Our Exterior French and Sash doors are made with your choice of Simulated Divided Lite (SDL) or True Divided Lite (TDL) construction, and can be specified with WaterBarrier[®] and UltraBlock[®] technology upgrades. So you'll maximize your view of the outdoors, while keeping the elements of nature at bay.



VIEW ALL **EXTERIOR FRENCH & SASH DOORS** *simpsondoor.com/exteriorfrenchandsash*



WATERBARRIER® TECHNOLOGY

WaterBarrier[®] technology helps preserve the beauty of your Simpson doors even in tough exposures subject to harsh weather. Available for virtually any Simpson exterior door, this innovation affords you superior water protection.

WaterBarrier combines a medium density overlay (MDO) over the exterior surface of the door with water-resistant glazing beads and bars for an exterior that's not only resistant to moisture, but provides a beautiful surface for paint. And when combined with any wood species on the inside, you can match your interior woodwork and keep the warmth and natural beauty that wood provides.



37944 WB Shown in Douglas fir with WaterBarrier[®] technology

ULTRABLOCK® TECHNOLOGY

A long time favorite of Simpson's most discriminating customers, UltraBlock[®] technology adds a water-resistant composite block in the bottom of the door stiles, where water infiltration can occur in a tough exposure. Our exclusive Weather SealTM process provides additional protection against moisture penetrating the bottom rail. It's our answer to the galoshes you splashed around in as a kid.

WATERBARRIER® TECHNOLOGY

Water-resistant glazing bead and SDL bars on exterior side. Wood bars on interior side.

Primed Medium Density Overlay for flat surfaces .

Innerbond[®] double hip-raised panels have a water-resistant primer

WEATHER SEAL[™] PROCESS Entire stile-and-rail joints coated and bonded to decrease the possibility of water infiltration

ULTRABLOCK® TECHNOLOGY

Composite block material finger-jointed into the bottom of the stiles

EXPLORE OUR ONLINE TOOLS AT SIMPSONDOOR.COM/DOORMAGINATION

TEST DRIVE A DOOR 🛛 📮 GLASS TASTE TEST 🛛 🖣 WOOD SELECTOR

EXCLUSIVE WEATHER SEAL[™] PROCESS

ULTRABLOCK® TECHNOLOGY

ULTRABLOCK TECHNOLOGY

5-year warranty and available for any 1-3/4" or 2-1/4" thick exterior door.

WATERBARRIER TECHNOLOGY

5-year warranty with no building overhang required and available for virtually any exterior door.

When ordering WaterBarrier technology, UltraBlock technology is always included.



 IG Shown in knotty alder with optional shaker sticking



 IG Wide layout



IG



 SDL, IG TDL



 SDL, IG TDL



 SDL, IG TDL



 SDL, IG TDL



 SDL, IG TDL Shown in ponderosa pine



 SDL, IG TDL Shown in walnut



 SDL, IG / **7152** TDL Shown in hemlock with 37162 SDL/7162 TDL sidelights



 SDL, IG TDL

DOORS INCLUDE THESE OPTIONS (SEE SIMPSONDOOR.COM/OPTIONS):





7151 TDL



37156 SDL, IG 7156 TDL



7051 IG



WATERBARRIER® **TECHNOLOGY** simpsondoor.com/waterbarrier

37056 SDL, IG 7056 TDL



7050 TDL







7403 IG with 7813 sidelight



7404 IG Shown in cherry with 7814 sidelight and optional shaker sticking



7405 IG with 7815 sidelight and optional rain glass. Privacy Rating 7.



7406 IG with 7816 sidelight and optional shaker sticking



7407 IG Shown in white birch with 7817 sidelight and optional shaker sticking



7408 IG with 7818 sidelight and optional shaker sticking




7409 IG with 7819 sidelight and optional shaker sticking and P-516 glass. Privacy Rating 9.



7410 IG Shown in walnut with 7810 sidelight and optional shaker sticking



7411 IG with 7811 sidelight



7427 IG with optional heavy water glass. Privacy Rating 4.



EXPLORE OUR ONLINE TOOLS AT SIMPSONDOOR.COM/DOORMAGINATION

TEST DRIVE A DOOR 🔄 GLASS TASTE TEST 🚺 WOOD SELECTOR





7621* IG

7631* IG



37604* SDL, IG **37614*** SDL, IG **7604*** TDL **7614*** TDL



37626* SDL, IG 7626* TDL **37636*** SDL, IG **7636*** TDL















37504 SDL, IG **7504** TDL 37802 SDL/7802 TDL sidelight



37522 SDL, IG **7522** TDL Shown in knotty alder



37526 SDL, IG 7526 TDL



37528 SDL, IG **7528** TDL 37804 SDL/7804 TDL sidelight

VIEW ALL EXTERIOR FRENCH & SASH DOORS

simpsondoor.com/exteriorfrenchandsash





7031 IG

37435 SDL, IG **7435** TDL

0



37635 SDL, IG 7635 TDL

37035 SDL, IG 7035 TDL



7118 IG Shown in maple with 7701 sidelight



37318 SDL, IG **7318** TDL 7701 sidelight



37998 SDL, IG **7998** TDL



7081 IG 7702 sidelight



37382 SDL, IG **7382** TDL



7682 TDL

37482 SDL, IG



37570 SDL, IG **7570** TDL



2184 SG Double-hung sash w/ built-in screen



7571 IG with 37705 SDL/7705 TDL sidelights, 7751 transom



7008 IG Shown in oak with optional cross reed glass. Privacy Rating 9.



7482 TDL







 IG Dutch door

 SDL, IG TDL



 SDL, IG TDL Dutch door



 SDL, IG TDL Dutch door





7118 IG Shown in maple Dutch door



37318 SDL, IG **7318** TDL Dutch door



37998 SDL, IG **7998** TDL Dutch door



7081 IG Dutch door



37682 SDL, IG **7682** TDL Dutch door



37482 SDL, IG **7482** TDL Dutch door




7114 IG Dutch door



7044 IG Dutch door



37444 / 7444 IG Dutch door



37644 / 7644 IG Dutch door with optional seedy baroque glass. Privacy rating 3.

DOORS INCLUDE THESE OPTIONS (SEE SIMPSONDOOR.COM/OPTIONS):







IG with 7702 sidelight



 SDL, IG TDL



 SDL, IG TDL



 SDL, IG TDL Shown in ponderosa pine






37664 SDL, IG **7664** TDL with 37663 SDL/7663 TDL sidelight





7660 TDL

37662 SDL, IG 7662 TDL





37662 Shown in Douglas fir with 37663 sidelights and UltraBlock[®] technology





INTERIOR DOORS

Enhance your home from the inside out with Simpson Door Company's comprehensive collection of interior doors. These doors are designed to give a coordinated look to your vision.

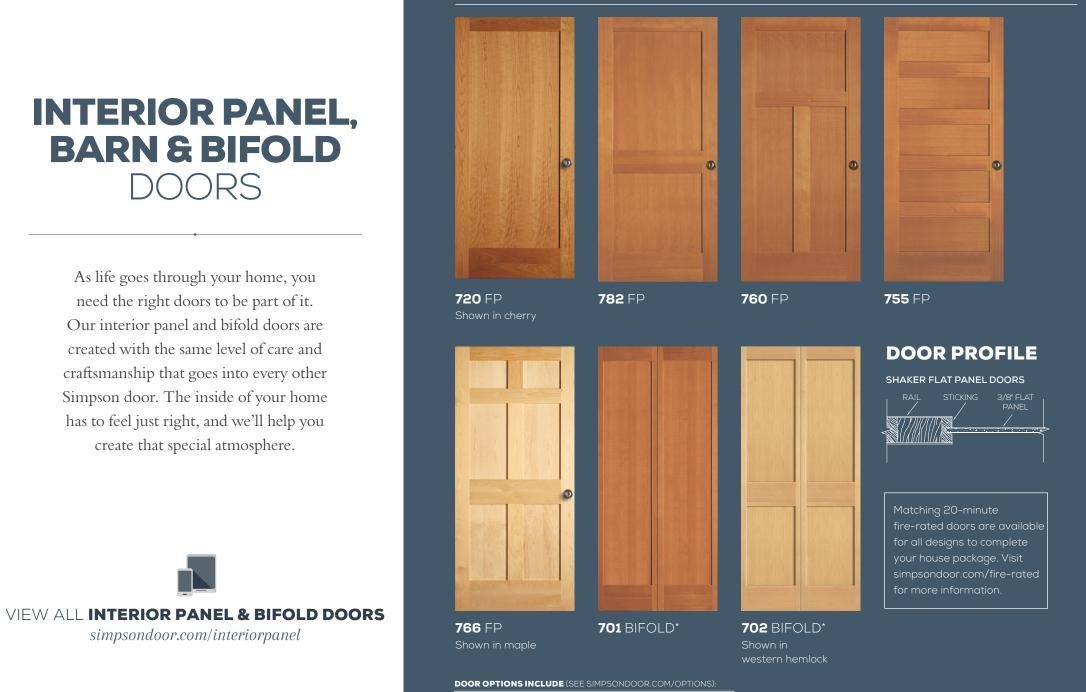
Simpson®

INSPIRATION AT YOUR DOOR*

DOORS IN THIS SECTION ARE SHOWN IN DOUGLAS FIR WITH TEAK STAIN UNLESS OTHERWISE NOTED



SHAKER STYLE FLAT PANEL DOORS







RAISED PANEL DOORS



82 RP Shown in knotty alder

8483 RP Shown in sapele mahogany

TEST DRIVE YOUR DOOR simpsondoor.com/testdrive







DOOR PROFILE

RAISED PANEL DOORS




Matching 20-minute fire-rated doors are available for all designs to complete your house package. Visit simpsondoor.com/fire-rated for more information.



EXPLORE OUR ONLINE TOOLS AT SIMPSONDOOR.COM/DOORMAGINATION TESTDRIVEADOOR GLASSTASTETEST WOODSELECTOR





FLAT PANEL DOORS



FP

 FP Shown in sapele mahogany



FP

FP

FLAT PANEL DOORS





65 FP

162 FP





43 FP BIFOLD*

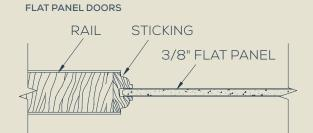
33 FP BIFOLD*



1120 FP CHALKBOARD



DOOR PROFILE



*AVAILABLE IN TWO AND FOUR DOOR UNITS

Matching 20-minute fire-rated doors are available for all designs to complete your house package. Visit simpsondoor.com/fire-rated for more information.





BARN DOORS



49801 Shown in cherry



49802 Shown in red oak



49803



49812



49812 Shown in knotty alder weathered with gray finish




49815 Shown in knotty alder











49813 Shown in walnut



EXPLORE OUR ONLINE TOOLS AT SIMPSONDOOR.COM/DOORMAGINATION


tion ☐ TEST DRIVE A DOOR ☐ GLASS TASTE TEST WOOD SELECTOR



INTERIOR FRENCH DOORS

French doors add a certain flair to your home, and by letting in natural light they help create a warm feeling that's welcome in any type of room. Simpson French doors are available with a wide selection of glass options, any of which will elegantly complete the look you're striving for.








Shown in sapele mahogany with 1701 sidelight



Pick the tempered glass or resin panel (interior doors only) that is right for you. You may feel that an abundance of natural light is the way to go, or a better fit may be glass with greater privacy. Just keep in mind that we have an option that suits your style (number on glass refers to the privacy rating).





P-516

your home.

RESIN

(for interior doors only)

The panels are made with translucent

resins and encapsulated materials

to create unique, showpiece doors. Choose from natural or textile

materials to design the perfect look for

ROOFTOP

SATIN ETCH

OPTIONS

WHITE LAMINATE

10







SWEPT SILVER





BAMBOO RINGS FOSSIL LEAF RANDOM

SHADOW

STARCROSSED





CLEAR



SEEDY BAROQUE HEAVY WATER





BRONZE

GREY

TAFFETA

GLUE CHIP

QUATRO

LARGE LEAF







CROSS REED

THATCH 50%

TING TING



DARK



WISP SILVER STRAND IRON TIGER THATCH

79







LUMINATING

MISTLITE

DELTA FROST







SMALL LEAF

SEA SPRAY












1252 1712 sidelight



1253



1251 with optional sea spray glass. Privacy Rating 5.





1309 Shown in walnut with 1709 sidelights

DOOR OPTIONS INCLUDE (SEE SIMPSONDOOR.COM/OPTIONS):







1303 Shown in cherry

1305 with optional shaker sticking



1308 Shown in maple



1310



1416

Shown in nootka cypress with optional shaker sticking

1401





282





with optional thatch 50% resin panel. Privacy Rating 8.



EXPLORE OUR ONLINE TOOLS AT SIMPSONDOOR.COM/DOORMAGINATION

TESTDRIVEADOOR GLASSTASTETEST WOODSELECTOR





1604

ANY DOOR. **ANY GLASS.** Shown with optional Mistlite Glass 70 1605

with optional mistlite glass.

Privacy Rating 8.

1606 with optional shaker sticking



1603





1621 with optional shaker sticking




Shown in white birch

with optional shaker

sticking

EXPLORE OUR ONLINE TOOLS AT Rmagination SIMPSONDOOR.COM/DOORMAGINATION






9931 ith shaker sticking



49932 with shaker sticking and optional rain glass







1597 Shown in knotty alder with molded glass.

1596


glass. Privacy Rating 7.







1590 PANTRY Clear art on satin etch glass. Privacy Rating 7.



VENETIA® 88424 door with black

FF



PRAIRIEFIELD® 88466 door with silver





1592 WHEAT Clear art on satin etch glass. Privacy Rating 7.

1593 LAUNDRY Clear art on satin etch glass. Privacy Rating 7



1594 WINE CELLAR Clear art on satin etch glass. Privacy Rating 7.



1595 MEDIA Clear art on satin etch glass. Privacy Rating 8.



TERRACE RIDGE[®] 88421 door with black caming. Privacy Rating 5



WINDSOR 88405 door with brass caming. Privacy Rating 6.



NEWPORT 88422 door with black caming. Privacy Rating 4



WATERTON 88463 door shown in walnut with silver camir Privacy Rating 5.



1590 Shown in Douglas fir (8'0")

REDI-PRIME® DOORS

Redi-Prime[®] interior French, panel and bifold doors afford you classic stile and rail construction in 47 standard designs. These doors are primed and ready to paint, and are a smart choice for homeowners wanting a painted look with the durable security of an all-wood door.









8411 with satin etch glass. Privacy rating 10.



8735 SHAKER 8733 SHAKER with white laminate glass. Privacy rating 10.



8010 Also available as a 12-lite in 8'0" (design 8012)



8015

8009 Also available as a 18-lite in 8'0" (design 8018)



8490 PANTRY Clear art on satin etch glass. Privacy Rating 7.



8492 WHEAT Clear art on satin etch glass. Privacy Rating 7.



Clear art on satin etch glass. Privacy Rating 7.

Clear art on satin etch glass. Privacy Rating 7.



89801 BARN DOOR



BARN DOOR



89815 **BARN DOOR**

DOOR OPTIONS INCLUDE (SEE SIMPSONDOOR.COM/OPTIONS):









EXPLORE OUR ONLINE TOOLS AT SIMPSONDOOR.COM/DOORMAGINATION

DCR magination Test drive a door B glass taste test Woodselector



8762 SHAKER FP



MDF INTERIOR DOORS

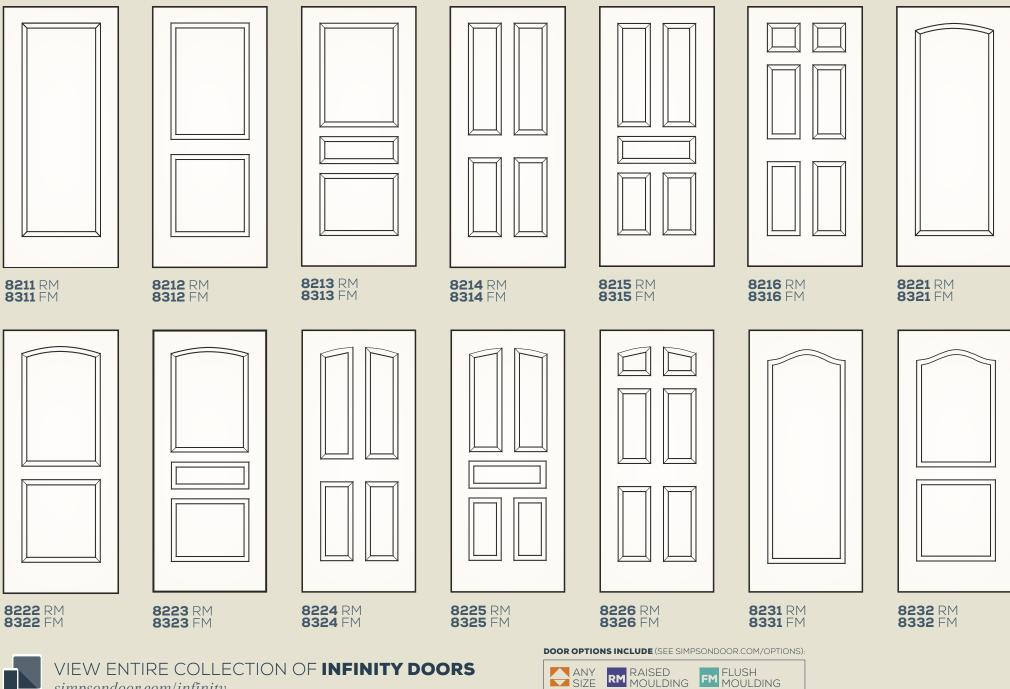
Here's the inside story on these interior doors. They are made from a highly refined MDF, which is a stable and abundant wood fiber material. This blend of modern materials and technology delivers architecturally-true, primed and ready-to-paint doors to fit any interior style. And with four distinct construction methods, there is a stylish solution for any budget.





INFINITY INLAID MOULDING DOORS

Router-carved MDF doors with inlaid moulding, Choose from raised or flush inlaid moulding profiles. Raised panel appearance and up to 90-minute fire-ratings available.



VIEW ENTIRE COLLECTION OF INFINITY DOORS *simpsondoor.com/infinity*

BRAVO STILE & RAIL DOORS

Traditional stile and rail construction with MDF components. Traditional construction creates architecturally-true designs. Doweled stile and rail joint creates a longer-lasting door, 20-minute fire-ratings available.


84101	84102	84104	84202	84203	84509	84516
84517	84518		84593			



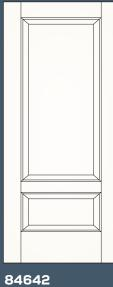
VIEW ENTIRE COLLECTION OF **BRAVO DOORS** simpsondoor.com/bravo


DOOR OPTIONS INCLUDE (SEE SIMPSONDOOR.COM/OPTIONS):













OVATION LAYERED PANEL DOORS

MDF doors made with unique layered construction. Unlimited design flexibility for a great value. Matching bifold and louver doors available. Up to 90-minute fire-ratings available.

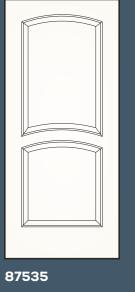
87101	87102	87103	87104	87105	87106	87301
87304	87404	87521	87525	87529	87532	87534
	TIRE COLLECTION				DR.COM/OPTIONS):	




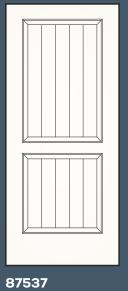
simpsondoor.com/ovation

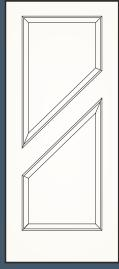












ENCORE® ROUTER CARVED DOORS

Router-carved LDF doors with foam core construction. Terrific value and lighter than standard MDF doors. Matching bifold doors available. Up to 90-minute fire-ratings available.

8511	8512	8514	8522	8523	8524	8525
8528	8529	8531	8532	8533	8543	
0520	0329		0002		0040	8544





DOOR OPTIONS INCLUDE (SEE SIMPSONDOOR.COM/OPTIONS):



CARE & FINISHING

Your Simpson door has been handcrafted to last for years to come. And like any piece of fine furniture, it needs proper finishing and periodic maintenance to keep it performing at its best. For a long-lasting, beautiful Simpson door, please follow the instructions as outlined in the care & finishing section of the Simpson website at simpsondoor.com/care-finishing/. Failure to follow Simpson's care & finishing recommendations will void the door's warranty.

FITTING AND HANGING

- When hanging the door, allow adequate clearance for swelling of door or frame in damp weather. Allow approximately 3/16" clearance for swelling when the door is installed in fully dry conditions. Jambs must be plumb.
- Do not cut doors down in height by more than 2" (1-1/2" maximum from bottom or 1" on doors with UltraBlock[®] technology, 1/2" maximum from top). Care should be taken in cutting doors down in width to avoid exposing engineered components. Use a sharp fine-tooth saw for trimming ends of doors.
- 3. Caution must be used to avoid impairing the strength of the door when fitting for locks. Allow at least 1" of wood back of mortise.
- 4. Use three hinges on doors up to 7' in height and four hinges on doors over 7'. Hinges must be set in a straight line to prevent distortion.
- 5. Jambs and stops must be set square and plumb.
- 6. For best performance and to meet the standard Simpson warranty, any exterior door should be installed under an overhang or with sufficient protection. Adequate overhang depends on typical weather conditions of the area where the door is installed, but at the minimum means an overhang projecting a distance from the structure equal to one half the distance between the bottom of the door and the bottom of the overhang (see figure 1).

- 7. If an adequate overhang is not feasible, Simpson offers a selection of products warranted for this application, including a five-year limited warranty on doors featuring WaterBarrier® technology and a ten-year limited warranty on Nantucket® Collection doors.
- 8. Do not use dark colored stains or paints.
- Immediately after cutting and fitting (before hanging), seal all cut surfaces and ends of door with an effective quality sealer. See exterior and interior finishing recommendation for complete instructions.
- 10. Prior to exterior exposure, doors must be finished with complete finish system.
- 11. To minimize heat loss and save energy, use weather stripping.

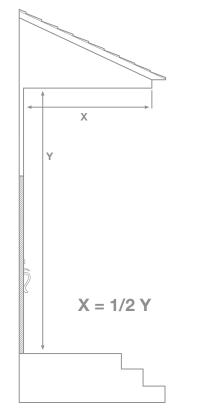


Figure 1

MAINTENANCE

Your Simpson door's finish will require some simple, periodic maintenance to keep it looking great and provide proper protection against the elements. Regular finish maintenance is also a requirement of the warranty that's included with every Simpson door.

Here are some signs to watch for. They indicate that it's time for some simple, easy-to-perform maintenance:

- Hairline cracks in the top coat of finish.
- Changes in the color of the finish.
- Changes in the texture of the finish, such as flaking or scaling.
- Dullness or chalkiness in the finish.

If you live in a severe climate or your entry receives a lot of direct sunlight from a southern or western exposure, you'll want to examine your door's finish often. Depending on the conditions, you may also need to maintain the door finish more frequently.

It is important to note that wood has inherent dynamic qualities. Over time, small surface "imperfections" may appear, and the door may shrink or swell slightly as it "breathes" with climate changes. These characteristics are perfectly normal, reflecting the natural aging process of a wood door, and they should not be considered defects. To minimize these occurrences, protect your door with the right finish and an adequate overhang.

For more information on the care and finishing of a Simpson door, please visit: simpsondoor.com/care-finishing

WARRANTIES

When you engineer doors designed to last generations, you can feel confident in assuring their durability. That's why Simpson doors are backed by some of the strongest warranties in the business. Enjoy peace-of-mind from our industry-leading warranties that are strong, secure and long-lasting ... like our doors.

SIMPSON® LIMITED WARRANTY

Simpson Door Company ("Simpson") warrants that each panel door bearing the Simpson brand and identification mark complies with Industry Standard NWWDA I.S.6. and all revisions in effect as of the date of manufacture, and Simpson further warrants, except as stated below, that each such door, at the time of the shipment from Simpson, is of good material and workmanship and free from defects that would render such door unserviceable or unfit for the ordinary, recommended use. The Simpson limited warranty applies to new doors other than those sold "as is". Warranty periods for specific doors and door components, and exclusions, follow:

ONE YEAR EXTERIOR DOOR AND FIRE DOOR WARRANTY

For doors used in an exterior application, other than as specified herein, and for fire-rated interior doors, this warranty shall survive for one year after the date of shipment from Simpson. This warranty applies to doors properly sealed, finished and, in the case of exterior applications, hung in a location protected from exposure to direct sun or rain under normal conditions. See specific Fitting and Hanging instructions.

TEN YEAR INTERIOR DOOR WARRANTY

For doors used in an interior application (defined as being exposed to controlled interior climactic conditions on both sides of the door), this warranty shall survive for ten years after the date of shipment from Simpson. This warranty applies to doors properly sealed, finished and hung. See specific Fitting and Hanging instructions. The ten year warranty on interior doors does not apply to firerated interior doors, doors with resin panels, or doors used in commercial, hospitality or multi-family applications, in which case, the one year warranty will apply. The ten year warranty applies only to the original end-user and is not transferable.

TEN YEAR NANTUCKET® COLLECTION LIMITED WARRANTY

For Nantucket Collection doors–defined as using Nantucket construction methods–in Sapele Mahogany, Douglas Fir or Nootka Cypress wood species, this warranty shall survive for ten years after the date of shipment from Simpson. This warranty applies to doors properly sealed and finished per Simpson's Care and Finishing instructions. The ten year warranty on Nantucket Collection doors does not apply to doors used in commercial, hospitality or multi-family applications. Further, face-checking is considered a natural characteristic and shall not be considered a defect. The ten year warranty applies only to the original end-user and is not transferable.

FIVE YEAR PERFORMANCE SERIES® WITH WATERBARRIER® TECHNOLOGY DOOR LIMITED WARRANTY

For all doors that include WaterBarrier technology over the exterior surface of the door, this warranty shall survive for five years after the date of shipment from Simpson. This warranty applies to doors properly sealed and finished per Simpson's Care and Finishing instructions. The five year warranty on doors with WaterBarrier technology does not apply to doors used in commercial, hospitality or multi-family applications. The five year warranty applies only to the original end-user and is not transferable.

FIVE YEAR PERFORMANCE SERIES® WITH ULTRABLOCK® TECHNOLOGY DOOR LIMITED WARRANTY

For all doors that include UltraBlock technology in the bottom of the door stiles, this warranty shall survive for five years after the date of shipment from Simpson. This warranty applies to the stiles and bottom rails of doors properly sealed, finished and, in the case of exterior applications, hung in a location protected from exposure to direct sun or rain under normal conditions. See specific Fitting and Hanging instructions. Other door components are subject to Simpson's one year limited warranty.

FIVE YEAR LIMITED INSULATED GLASS WARRANTY

Simpson Door Company warrants that standard clear insulated glass units will not, for a period of five (5) years after the date of shipment from Simpson, develop material obstruction of vision between the interior glass surfaces caused by failure of the hermetic seal. This warranty shall not apply to units with broken glass, glass units installed by others, or units that have retrofit films applied.

Simpson's liability under this warranty shall be limited to shipping a replacement glass unit.

LIMITED LIFETIME INNERBOND® WARRANTY

Simpson further provides a limited lifetime warranty on Innerbond panels against splitting through the entire panel due to rain, sun, weather, and other such factors exclusive of major calamity.

In the event an Innerbond panel splits through, Simpson will ship a replacement door. If Simpson has discontinued manufacturing the door type/style with the Innerbond panel warranty claim, Simpson will issue a replacement door equal to or less than the original price of the original door purchase.

For more information on these warranties or for details on limitations, exclusions or how to make a claim, please visit: simpsondoor.com/warranties

DOORS INDEX By Design Number

Doors shown in fir unless otherwise noted.

1	Doors snown in jir uniess	otherwise noted
	ITEM #	PAGE
I	20	74
	20 in knotty alder	73
	30	74
	33	75
	43	72, 75
	44	72
	46	72
	54	72
	55	69, 74
	63	72
	65	75
	66 in oak	72
	82 in knotty alder	72
	82 in sapele mahogany	74
	160	74
	162	75
	282	81
	465	72
	701	70
	702 in western hemlock	70
	720 in cherry	70
	755	68, 70
	760	70, 71
	766 in maple	70
	782	3, 70
	1120	75
	1182	75
	1251	80
	1252	80
	1253	80
	1256	80
	1303 in cherry	81
	1305	81

ITEM #	PAGE
1306	81
1308 in maple	81
1309	104
1309 in alder	80
1309 in walnut	80
1310	81
1401 in nootka cypress	81
1416	81
1420	81
1421	81
1426	81
1430	81
1431	81
1436	81
1501	84
1501 in cherry	78
1501 in sapele mahogany	79
1505	82
1552	84
1590	84, 85
1592	85
1593	85
1594	85
1595	85
1596	84
1597 in knotty alder	84
1603	82
1604	82
1605	82
1606	82
1607 in white birch	82
1621	82
1644	69
2184	63
3010	27
4041	27

ITEM #	PAGE
4073 in	26
sapele mahogany	
4155	27
4230 in	38
western red cedar	
4234	38
4242	38
4272	39
4284	38
4294	38
4302	26
4570	26
4583	26
4608 in cherry	26
4612	26
4914	25
4915	25
4925	29
4926	29
4931	82
4941	82
4945	49
4946	49
4947	49
4948	49
4962	51
4963	51
4967 in sapele mahogany	17
4968 in sapele mahogany	51
4972 in sapele mahogany	29
4974	28, 29
4975	29
4976	29
4977	28, 29
4985 in cherry	17, 25

ITEM #	PAGE
4986 in cherry	17, 25
6316	37
6316 in	36
sapele mahogany	00
6326	37
6356	37
6366	37
6420	24
6422	24
6424	27
6470 in knotty alder	26
6494	26
6514 in poplar	37
6542	37
6574	37
6801	32
6802 in hickory	32
6821 in	31
sapele mahogany	01
6841	3
6861	30, 31
6861 6882	30, 31 104
6882	104
6882 6901	104 24
6882 6901 6902	104 24 24
6882 6901 6902 6903 in maple	104 24 24 24
6882 6901 6902 6903 in maple 6921	104 24 24 24 32
6882 6901 6902 6903 in maple 6921 6961	104 24 24 24 32 32
6882 6901 6902 6903 in maple 6921 6961 6962	104 24 24 24 32 32 32
6882 6901 6902 6903 in maple 6921 6961 6962 6962 in knotty alder	104 24 24 24 32 32 32 32 32 33
6882 6901 6902 6903 in maple 6921 6961 6962 6962 in knotty alder 6982	104 24 24 32 32 32 32 33 33 32
6882 6901 6902 6903 in maple 6921 6961 6962 6962 in knotty alder 6982 6992	104 24 24 32 32 32 32 33 33 32 32
6882 6901 6902 6903 in maple 6921 6961 6962 6962 in knotty alder 6982 6992	104 24 24 32 32 32 32 33 32 33 32 32 32
6882 6901 6902 6903 in maple 6921 6961 6962 in knotty alder 6982 6982 6992 7001 in knotty alder 7002	104 24 24 32 32 32 33 32 32 32 32 56 56 63
6882 6901 6902 6903 in maple 6921 6961 6962 6962 in knotty alder 6982 6992 7001 in knotty alder 7002 7008 in oak	104 24 24 32 32 32 32 33 32 32 32 32 32 32 32 32
6882 6901 6902 6903 in maple 6921 6961 6962 6962 6962 6982 6992 7001 in knotty alder 7002 7008 in oak	104 24 24 32 32 32 33 32 32 32 32 56 56 63
6882 6901 6902 6903 in maple 6921 6961 6962 6962 in knotty alder 6982 6992 7001 in knotty alder 7002 7008 in oak	104 24 24 32 32 32 33 32 32 32 32 56 63 56

ITEM #	PAGE
7044	65, 66
7050	57
7051	57
7056	57
7081	63, 65
7104	56
7105	56
7106	56
7109 in walnut	56
7114	65
7118 in maple	63, 65
7122	56
7130	50, 51
7132	51
7151	57
7152 in hemlock	56
7153	56
7156	57
7170	60
7171	60
7176	60
7180	60
7181	60
7186	60
7214	35
7218	34
7218 in knotty alder	35
7220 in knotty alder	53
7222	35
7228	1
7228 in sapele mahogany	35
7230	53
7244	6, 35
7255	53
7282	53
7284 in maple	53
7306 in quarter sawn red oak	35

ITEM #	PAGE
7318	63, 65
7324	35
7382	63
7403	48, 58
7404 in cherry	48, 58
7405	48, 58
7406	48, 58
7407 in white birch	48, 58
7408	48, 58, 59
7409	48, 49, 58
7410 in walnut	48, 58
7411	48, 58
7421	48
7427	48, 58
7435	62, 64
7444	65, 66
7465 in knotty alder	51
7482	63, 65
7501 in sapele mahogany	61
7504	61
7522 in knotty alder	61
7526	61
7528	61
7570	63
7571	63
7592	27
7604	60
7614	60
7621	60
7626	60
7631	60
7635	62, 64
7636	60
7644	65, 66
7660	67
7662	17, 67
7664	67

ITEM #	PAGE
7682	63, 65
7860	67
7944 in	66
ponderosa pine	00
7998	63, 65
8001	87
8009	87
8010	87
8015	87
8020	88
8021	88
8055	88
8082	88
8120	88
8211	91
8212	91
8213	91
8214	90, 91
8215	91
8216	91
8221	91
8222	91
8223	91
8224	91
8225	91
8226	91
8231	91
8232	91
8311	91
8312	91
8313	91
8314	91
8315	91
8316	91
8321	91
8322	91
8323	91
8324	91
8325	91

ITEM #	PAGE
8326	91
8331	91
8332	91
8411	87
8483 in sapele mahogany	72
8490	87
8492	87
8494	87
8496	87
8511	96
8512	96
8514	96
8522	96
8523	96
8524	96
8525	96
8528	96
8529	96
8531	96
8532	96
8533	96
8543	96
8544	96
8550	97
8700	88
8702	88
8720	88
8730	69
8733	87
8735	87
8755	88
8760	88
8762	89
8780	88
8782	3, 69, 88
36803	104
36833	31
36843	31

ITEM #	PAGE
36852	31
36863	32
36872	31
36882	104
36933	32
36942	31
37010 in	56
ponderosa pine	00
37015	54
37035	62, 64
37050	57
37056	57
37104	56
37105	56
37106	56
37109 in walnut	56
37122	56
37151	57
37152 in hemlock	56
37153	56, 57
37156	57
37170	60
37176	60
37180	60
37186	60
37214	35
37218 in knotty alder	35
37222	35
37228 in sapele mahogany	35
37244	35
37318	63, 65
37382	63
37418	104
37435	62, 64
37444	65, 66
0/444	

ITEM #	PAGE
37504	2, 61
37506	66
37512	61
37522 in knotty alder	61
37526	61
37528	61
37570	63
37598	27
37604	60
37614	60
37626	60
37635	62, 64
37636	60
37644	65, 66
37660	67
37662	67
37664	67
37680	2
37682	63, 65
37944	55, 62
37944 in ponderosa pine	66
37998	63, 65
49801 in cherry	76
49802 in red oak	76
49803	76
49812	76
49812 in knotty alder	77
49812 in knotty alder weathered with gray finish	76
49813 in walnut	76
49815 in knotty alder	76
49818	76
49821	76
49822	76

ITEM #	PAGE
49823	76
49824	76
49841 in cherry	51
49842 in oak	51
49852 in knotty alder	51
49853	52
49853 in walnut	52
49858	51
49865	51
49866	51
49900	2, 41, 43
49900 in sapele mahogany	40
49901 in sapele mahogany	41
49902	41
49903	41
49904 in maple	41
49905	42
49906 in walnut	42
49907	42
49908	11, 42, 43
49909 in cherry	42
49911	41
49912	41
49913	41
49914	41
49918	42
49919	42
49920 in Douglas fir & sapele mahogany	43, 44
49921 in maple & walnut	44
49922 in cherry, walnut & maple	44

ITEM #	PAGE
49923 in cherry & walnut	44
49925 in Douglas fir & sapele mahogany	44
49926	41
49926 in cherry	43
49930	83
49931	83
49932	83
49932 in sapele mahogany	83
49940 in cherry	47
49940 in sapele mahogany	46
49941	46
49942	46
49943	46
49944 in walnut	46
49945	46
49946	46
49947	46
49948	46
49949	46
49950	45
49951	45
49952 in walnut	44
49953 in maple & walnut	45
49954 in maple & walnut	45
49955 in sapele mahogany & Douglas fir	45
49970	43
49971	43
49972	43
49973 in maple	42
49980	47
49981 in cherry	47

ITEM #	PAGE
49982	47
49983	47
70720	53
70760 in cherry	53
70762	53
70782	53
70784	53
77002 in sapele mahogany	22
77010	23
77015	22
77082	22
77103	22
77105 in nootka cypress	22
77122 in sapele mahogany	22
77130	20
77132 in sapele mahogany	20
77144 in nootka cypress	20
77501 in sapele mahogany	21
77504	21
77508 in nootka cypress	22
77512 in nootka cypress	21
77512 in sapele mahogany	22
77598	21
77660 in sapele mahogany	20
77664	20
77684 in nootka cypress	20
77860	18, 19

ITEM #	PAGE
77943 in	
sapele mahogany	21
77944 in nootka cypress	20
77944 in sapele mahogany	23
84101	92
84102	92, 93
84104	92
84202	92
84203	92
84509	92
84516	92
84517	92
84518	92
84536	93
84539	93
84563	92
84593	92
84618	92
84626	92
84633	92
84642	93
84645	93
87101	94
87102	94
87103	94
87104	94
87105	94
87106	94
87301	94
87304	94
87404	94
87521	94
87525	94
87528	95
87529	94
87532	94
87534	94

ITEM #	PAGE
87535	95
87536	95
87537	95
87551	95
88405	85
88421	85
88422	85
88424	84
88463 in walnut	85
88466	84
89801	87
89812	87
89815	86, 87

DOORS INDEX

By Product Name

ITEM #	PAGE
Avondale® I	31
Avondale® III	104
Bellaire®	27
California Poppy® II	32, 33
Catalina I	27
Chateau Michelle	26
Coastal Surf®	24
Colonial VIII	27
Cortez™ III	31
Designer 9 Dresden	27
Embarcadero® II	39
Empress® Alexandra	26
Exeter®	37
Four Square® II	32
Full Bloom®	26
Greenwich®	37
Holbrook™ II	31
Laredo I	26
Lombard®	25
Lombard® Sunset	25
Newport	85
Normandy®	84
Northwest Garden® II	32
Palomar™ II	32
Pamplona®	24
Pillar Point®	24
Plymouth®	37
Portsmouth®	37
Portsmouth® IV	38
Prairiefield®	84
Queen Anne®	26
Queen Anne® IV	38
Ravenna™ I	32
Santa Fe	26
Scarborough®	36, 37
Scottsdale Cactus® III	32

ITEM #	PAGE
Shelburne®	37
Solano®	3
St. Tropez IV	38
Stratford Abbey™	26
Stratford®	26
Talcott® III	31
Terrace Ridge®	24, 85
Torrance® I	31
Tudor II	27
Tuscany®	37
Valencia™ II	31
Venetia®	27, 84
Venetia® II	38
Waterton	85
Windsor	85

SIDELIGHT INDEX By Design Number

Doors shown in fir unless otherwise noted.

ITEM #	PAGE
1701 in sapele mahogany	79
1709 in walnut	80
1712	80
4052	27
4235	38
4322	26
4575	26
4586	26
4609 in cherry	26
4613	26
4614	26
4973 in sapele mahogany	29
6170	32
6171	3, 31

ITEM #	PAGE
6172	31
6173	31
6174	31
6175	30, 31, 32
6176	32
6177	31, 32
6178	32
6179	32
6181	32
6181 in knotty alder	33
6182	32
6184	32
6185	32
6186	32
6187	32
6190 in maple	24
6191 in maple	24
6347	37
6347 in sapele mahogany	36
6421	24
6423	24
6425	27
6471 in knotty alder	26
6497	26
7162 in hemlock	56
7213	35
7215	35
7219 in knotty alder	35
7260	67
7593	27
7663	67
7701	63
7701 in maple	63
7702	63, 66
7705	63
7801 in sapele mahogany	61
7802	61
	01

	DAGE
ITEM #	PAGE
7804	61
7810 in walnut	48, 58
7811	48, 58
7813	48, 58
7814 in cherry	48, 58
7815	48, 58
7816	48, 58
7817 in white birch	48, 58
7818	48, 58
7819	48, 58
37162 in hemlock	56
37213	35
37215	35
37219 in knotty alder	35
37599	27
37663	67
37681	2
37705	63
37802	61
37804	61
49910	41
77260	18,19
77599	21
77663 in	0.0
nootka cypress	20
77701	22
77701 in	00
sapele mahogany	22
77703 in	20
nootka cypress	20
77705	22
77801 in	21
sapele mahogany	<u>L</u> T
77802	21
77804 in	00
sapele mahogany	22
77843 in	
sapele mahogany	21

TRANSOM INDEX

By Design Number

Doors shown in fir unless otherwise noted.

Doors snown in jir unless o	inerwise noted.
ITEM #	PAGE
4733	27
4775	26
4778	26
6746	37
6746 in sapele mahogany	36
6781	32
6782	32
6784	31
6784 in sapele mahogany	31
6785	32
6786	32
6787	31
6789	32
7751	32, 63
37752	2,66
37755	96, 104









SIMPSONDOOR.COM | 1.800.SIMPSON 400 SIMPSON AVENUE, MCCLEARY, WA 98557



©2018 Simpson Door Company. All doors in the catalog are shown in Douglas fir unless otherwise noted. Catalog and door designs covered by copyright. Cover photo credit: © Davis Photography. Back photo credits: © Nat Rea, © LDA Architecture & Interiors and © Rob Karosis. All rights reserved. July 20

INSPIRATION AT YOUR DOOR®

Simpson® Door Company

> rwise noted, all proprietary names are trademarks of Simpson #9555